

ISSN 1001-0742 CN 11-2629/X





JOURNAL OF ENVIRONMENTAL SCIENCES



Sponsored by Research Center for Eco-Environmental Sciences Chinese Academy of Sciences

JOURNAL OF ENVIRONMENTAL SCIENCES

(http://www.jesc.ac.cn)

Aims and scope

Journal of Environmental Sciences is an international academic journal supervised by Research Center for Eco-Environmental Sciences, Chinese Academy of Sciences. The journal publishes original, peer-reviewed innovative research and valuable findings in environmental sciences. The types of articles published are research article, critical review, rapid communications, and special issues.

The scope of the journal embraces the treatment processes for natural groundwater, municipal, agricultural and industrial water and wastewaters; physical and chemical methods for limitation of pollutants emission into the atmospheric environment; chemical and biological and phytoremediation of contaminated soil; fate and transport of pollutants in environments; toxicological effects of terrorist chemical release on the natural environment and human health; development of environmental catalysts and materials.

For subscription to electronic edition

Elsevier is responsible for subscription of the journal. Please subscribe to the journal via http://www.elsevier.com/locate/jes.

For subscription to print edition

China: Please contact the customer service, Science Press, 16 Donghuangchenggen North Street, Beijing 100717, China. Tel: +86-10-64017032; E-mail: journal@mail.sciencep.com, or the local post office throughout China (domestic postcode: 2-580).

Outside China: Please order the journal from the Elsevier Customer Service Department at the Regional Sales Office nearest you.

Submission declaration

Submission of an article implies that the work described has not been published previously (except in the form of an abstract or as part of a published lecture or academic thesis), that it is not under consideration for publication elsewhere. The submission should be approved by all authors and tacitly or explicitly by the responsible authorities where the work was carried out. If the manuscript accepted, it will not be published elsewhere in the same form, in English or in any other language, including electronically without the written consent of the copyright-holder.

Submission declaration

Submission of the work described has not been published previously (except in the form of an abstract or as part of a published lecture or academic thesis), that it is not under consideration for publication elsewhere. The publication should be approved by all authors and tacitly or explicitly by the responsible authorities where the work was carried out. If the manuscript accepted, it will not be published elsewhere in the same form, in English or in any other language, including electronically without the written consent of the copyright-holder.

Editorial

Authors should submit manuscript online at http://www.jesc.ac.cn. In case of queries, please contact editorial office, Tel: +86-10-62920553, E-mail: jesc@263.net, jesc@rcees.ac.cn. Instruction to authors is available at http://www.jesc.ac.cn.

Copyright

© Research Center for Eco-Environmental Sciences, Chinese Academy of Sciences. Published by Elsevier B.V. and Science Press. All rights reserved.

CONTENTS

Aquatic environment

Aquide environment	
Three-dimensional hydrodynamic and water quality model for TMDL development of Lake Fuxian, China	
Lei Zhao, Xiaoling Zhang, Yong Liu, Bin He, Xiang Zhu, Rui Zou, Yuanguan Zhu	1355
Removal of dispersant-stabilized carbon nanotubes by regular coagulants	
Ni Liu, Changli Liu, Jing Zhang, Daohui Lin ·····	1364
Effect of environmental factors on the effectiveness of ammoniated bagasse in wicking oil from contaminated wetlands	
Seungjoon Chung, Makram T. Suidan, Albert D. Venosa	1371
Cationic content effects of biodegradable amphoteric chitosan-based flocculants on the flocculation properties	
Zhen Yang, Yabo Shang, Xin Huang, Yichun Chen, Yaobo Lu, Aimin Chen, Yuxiang Jiang, Wei Gu,	
Xiaozhi Qian, Hu Yang, Rongshi Cheng ·····	1378
Biosorption of copper and zinc by immobilised and free algal biomass, and the effects of metals biosorption on the growth	
and cellular structure of Chlorella sp. and Chlamydomonas sp. isolated from rivers in Penang, Malaysia	
W. O. Wan Maznah, A.T. Al-Fawwaz, Misni Surif	1386
Variation of cyanobacteria with different environmental conditions in Nansi Lake, China	
Chang Tian, Haiyan Pei, Wenrong Hu, Jun Xie	1394
Enhancing sewage sludge dewaterability by bioleaching approach with comparison to other physical and chemical conditioning methods	
Fenwu Liu, Jun Zhou, Dianzhan Wang, Lixiang Zhou	1403
Effect of chlorine content of chlorophenols on their adsorption by mesoporous SBA-15	
Qingdong Qin, Ke Liu, Dafang Fu, Haiying Gao	1411
Surface clogging process modeling of suspended solids during urban stormwater aquifer recharge	
Zijia Wang, Xinqiang Du, Yuesuo Yang, Xueyan Ye	1418
Adsorptive removal of iron and manganese ions from aqueous solutions with microporous chitosan/polyethylene glycol blend membrane	
Neama A. Reiad, Omar E. Abdel Salam, Ehab F. Abadir, Farid A. Harraz	1425
Polyphenylene sulfide based anion exchange fiber: Synthesis, characterization and adsorption of Cr(VI)	
Jiajia Huang, Xin Zhang, Lingling Bai, Siguo Yuan	1433
Atmospheric environment	
Removal characteristics and kinetic analysis of an aerobic vapor-phase bioreactor for hydrophobic alpha-pinene	
Yifeng Jiang, Shanshan Li, Zhuowei Cheng, Runye Zhu, Jianmeng Chen	1439
Characterization of polycyclic aromatic hydrocarbon emissions from diesel engine retrofitted with selective catalytic reduction	
and continuously regenerating trap	
Asad Naeem Shah, Yunshan Ge, Jianwei Tan, Zhihua Liu, Chao He, Tao Zeng	1449
Size distributions of aerosol and water-soluble ions in Nanjing during a crop residual burning event	
Honglei Wang, Bin Zhu, Lijuan Shen, Hanqing Kang	1457
Aerosol structure and vertical distribution in a multi-source dust region	
Jie Zhang, Qiang Zhang, Congguo Tang, Yongxiang Han ·····	1466
Terrestrial environment	
Effect of organic wastes on the plant-microbe remediation for removal of aged PAHs in soils	
Jing Zhang, Xiangui Lin, Weiwei Liu, Yiming Wang, Jun Zeng, Hong Chen	1476
Nitrogen deposition alters soil chemical properties and bacterial communities in the Inner Mongolia grassland	
Ximei Zhang, Xingguo Han	1483
Environmental biology	
Augmentation of tribenuron methyl removal from polluted soil with <i>Bacillus</i> sp. strain BS2 and indigenous earthworms	
Qiang Tang, Zhiping Zhao, Yajun Liu, Nanxi Wang, Baojun Wang, Yanan Wang, Ningyi Zhou, Shuangjiang Liu	1492
Microbial community changes in aquifer sediment microcosm for anaerobic anthracene biodegradation under methanogenic condition	1192
Rui Wan, Shuying Zhang, Shuguang Xie	1498
Environmental health and toxicology	1150
Molecular toxicity of earthworms induced by cadmium contaminated soil and biomarkers screening	
Xiaohui Mo, Yuhui Qiao, Zhenjun Sun, Xiaofei Sun, Yang Li	1504
Effect of cadmium on photosynthetic pigments, lipid peroxidation, antioxidants, and artemisinin in hydroponically grown Artemisia annua	
Xuan Li, Manxi Zhao, Lanping Guo, Luqi Huang ·····	1511
Environmental catalysis and materials	
Influences of pH value in deposition-precipitation synthesis process on Pt-doped TiO2 catalysts for photocatalytic oxidation of NO	
Shuzhen Song, Zhongyi Sheng, Yue Liu, Haiqiang Wang, Zhongbiao Wu	1519
Adsorption of mixed cationic-nonionic surfactant and its effect on bentonite structure	
Yaxin Zhang, Yan Zhao, Yong Zhu, Huayong Wu, Hongtao Wang, Wenjing Lu	1533
Municipal solid waste and green chemistry	
Recovery of phosphorus as struvite from sewage sludge ash	
Huacheng Xu, Pinjing He, Weimei Gu, Guanzhao Wang, Liming Shao	1525
Serial parameter: CN 11-2629/X*1989*m*184*en*P*24*2012-8	



Available online at www.sciencedirect.com

Journal of Environmental Sciences 2012, 24(8) 1449-1456



JOURNAL OF **ENVIRONMENTAL** SCIENCES ISSN 1001-0742 CN 11-2629/X

www.jesc.ac.cn

Characterization of polycyclic aromatic hydrocarbon emissions from diesel engine retrofitted with selective catalytic reduction and continuously regenerating trap

Asad Naeem Shah^{1,2}, Yunshan Ge^{1,*}, Jianwei Tan¹, Zhihua Liu¹, Chao He¹, Tao Zeng¹

1. National Lab of Auto Performance and Emission Test, School of Mechanical and Vehicular Engineering, Beijing Institute of Technology, Beijing 100081, China. E-mail: naeem_138@hotmail.com 2. Department of Mechanical Engineering, University of Engineering and Technology, Lahore 54000, Pakistan

Received 21 October 2011; revised 29 November 2011; accepted 30 November 2011

Abstract

Two after treatment units, selective catalytic reduction (SCR) and continuously regenerating trap (CRT), were independently retrofitted to a diesel engine, with the objective to investigate their impact on the conversion/reduction (CR) of polycyclic aromatic hydrocarbons (PAHs). The experiments were conducted under the European steady state cycle (ESC) first without any retrofits to get baseline emissions, and then with SCR and CRT respectively, on the same engine. The particulate matter (PM)-phase PAHs were trapped in fiberglass filters, whereas gas-phase PAHs were collected in cartridges, and then analyzed using a gas chromatograph-mass spectrometer (GC-MS). Both PM-phase and gas-phase PAHs were greatly reduced with CRT showing respective CR of 90.7% and above 80%, whereas only gas-phase PAHs were abated in the case of SCR, with CR of above 75%. Lower molecular weight (LMW) PAHs were in abundance, while naphthalene exhibited a maximum relative contribution (RC) to LMW-PAHs for all three cases. Further, the CR of naphthalene and anthracene were increased with increasing catalyst temperature of SCR, most likely due to their conversion to solid particles. Moreover, the Benzo[a]Pyrene equivalent (BaPeq) of PAHs was greatly reduced with CRT, owing to substantial reduction of total PAHs.

Key words: diesel engine; continuously regenerating trap; urea-selective catalytic reduction; polycyclic aromatic hydrocarbons; unregulated emissions

DOI: 10.1016/S1001-0742(11)60974-1

Introduction

Among efficient and economical working machines, the diesel engine is deemed as one of the most reliable and durable. The power produced by a diesel engine is well suited not only to road transportation but also to stationary working machines. However, there has always been a challenge with this unmatched prime mover in the form of increasing emissions standards. In the past, different strategies including engine modification, fuel and/or lubrication alteration or the combination of both were used by researchers for the control of pollutants (Ferguson and Kirkpatrick, 2001; Park et al., 2004). Engine modifications comprise high pressure fuel injection, exhaust gas recirculation, homogenous charge compression ignition, and turbocharging/supercharging (Xiaoping and Shu, 1995; Zheng et al., 2004).

The ever tighter emission levels for diesel engines have compelled researchers to work not merely on engine tuning or modification but also on suitable advanced aftertreatment devices to meet the upcoming more stringent

* Corresponding author. E-mail: Geyunshan@bit.edu.cn

standards. For instance, a number of aftertreatment devices such as active and passive DeNOx catalysts, Lean NOx Trap, SCR, diesel oxidation catalyst (DOC), and DPF technologies have been used with the prime objective to abate either oxides of nitrogen (NOx) or particulate matter (PM) emissions (Pouille et al., 1998; Gekas et al., 2002; Hoard et al., 2004). Depending on filter regeneration techniques, DPF systems have been further categorized as fuel-borne catalyst, catalyzed soot filter, and catalyst-DPF (Khair, 2003). Currently, SCR and DPF units are being used separately prior to the engine set-up or calibration first to abate either PM or NOx, and then to control the remaining category of pollutants through retrofitting (Liu et al., 2008). Work has also been reported on the integration of SCR and DPF units to reduce both pollutants simultaneously (Walker et al., 2004).

In urea-SCR technology, a solution comprising 32.5% urea (by wt.) and water referred to as AdBlue is introduced in the exhaust pipe after the engine turbocharger (Dieter et al., 2003). The urea-water solution is converted into isocyanic acid, and then into ammonia and carbon dioxide (Willand, 1998). Ammonia, serving as a reductant, reduces

the nitric oxide (NO) or nitrogen dioxide (NO₂) through the oxidation process in the presence of oxygen. Urea-SCR technology has the potential to perform with higher sulfur contents and operate on a wider temperature range with lower fuel economy penalty and higher durability (Willand, 1998; Fritz et al., 1999). Various factors such as exhaust gas temperature, concentrations of pollutants and oxygen, catalyst temperature, space velocity (SV), and normalized stoichiometric ratio may affect the performance of a urea-SCR system (Calabrese et al., 2000).

In a catalyst-diesel particulate filter (DPF) commonly known as continuously regenerating trap (CRT) or CR-DPF, the functions of oxidation catalyst and DPF have chemically been integrated to achieve passive regeneration. NO₂ produced by the oxidation of NO in the catalyst zone of the unit is used to combust the trapped soot, and thus to regenerate the filter (Khair, 2003). The oxidation of NO is also accompanied by the oxidation of hydrocarbons (HC) and carbon monoxide (CO) yielding ideally carbon dioxide and water. In this way, CRT at the same time gives very good control of PM, CO and HC emissions (Liu et al., 2011). However, the performance of a CRT unit is a function of sulfur content, and thus decreases with increasing sulfur levels in the fuel (Walker et al., 2002).

A multitude of regulated (CO, HC, NOx, and PM) and unregulated (PAHs, carbonyls or aldehyde and ketones, number-size distribution of particles, volatile organic compounds etc.) emissions originating from diesel engines in the atmosphere depend on the type of engine, its tuning and maintenance, mode of operation, and fuel type. PAHs, however, have been selected for this study because of their harmful effects on human health. Some of these PAHs are considered to be carcinogenic and mutagenic, and hence are grouped into class 2A (probably carcinogenic to humans) by the International Agency for Research on Cancer (Chen et al., 2006). Some researchers are of the view that PAHs are immunosuppressive pollutants in the environment, and are involved in antiandrogenic and antiestrogenic activities (Kizu et al., 2000; Lin et al., 2006). Many studies focused on PAHs have revealed that benzo(a)pyrene, an important PAH component, injures the respiratory and immune system, and causes cell mutation and cancers (Lin et al., 2006). According to Ravindra et al. (2008), benzo[a]anthracene and chrysene consisting of four rings are actively involved in teratogenic and carcinogenic activities.

PAHs, being the most stable form of hydrocarbons and having low hydrogen-to-carbon ratios, do not exist as single compounds owing to their complicated structure (Ravindra et al., 2008). These pollutants constitute a class of semi-volatile organic species that consist of two to seven carbon rings. The lighter PAHs with two to three rings exist in the gas phase, while the heavier PAHs with five to seven rings are found adsorbed onto particles (Park et al., 2002). These are formed due to the incomplete combustion of fuel molecules, high temperature pyrosynthesis of organic material, and structural modifications leading to conversion of one PAH into another during the combustion process (Corrêa and Arbilla, 2006). Bartok and Sarofim (1991) proposed that formation of PAHs during combustion takes place possibly in three distinct ways, i.e., rapid radical reactions, ionic reactions, and slow Diels-Alder condensations. It has also been reported that about 80% of benzo(a)pyrene in the exhaust is formed by the same molecules originally available in the fuel (Corrêa and Arbilla, 2006), leading to the fact that it can retain the same carbon skeleton or survive the combustion.

The objective of the current work is to identify, and hence quantify PAH concentrations from a common rail diesel engine exhaust without and with two different retrofits, i.e., vanadium-based urea SCR and CRT, and hence to compare the results with those of baseline measurements. Although many studies have successfully examined PAH emissions from diesel engine exhaust under different conditions, this field is still open for researchers owing to the limited data of PAHs available in cases of different engines, working cycles/working conditions, and retrofits. To best of the authors' knowledge, comparative study of the effect of vanadium-based SCR and CRT on PAHs has seldom been addressed. The primary objective of current CRT and SCR system studies has been to examine their impact on the control of regulated emissions from diesel engines (Shah et al., 2009; Liu et al., 2011). In the current study, however, the objective is extended to investigate their effect on PAH emissions due to the expected secondary reactions in the aftertreatment units.

1 Materials and methods

1.1 Engine, operating cycle and fuel

A 2.771-L, turbocharged, 4-cylinder, common rail diesel engine was used in the current study. The bore and stroke of the engine were 93 and 102 mm, respectively, while the compression ratio was 18.2:1. The rated power and maximum torque of the engine were 85 kW and 270 Nm respectively, whereas their corresponding speeds were 3600 and 1900 r/min. The engine was operated on an AC electrical dynamometer (Schenck HT350, Horiba, Germany) in accordance with the 13-mode European steady-state cycle (ESC), as shown in Fig. 1. The ESC test parameters are listed in Table 1. The weighting factor (WF) of pollutants during modes A25, A50, A75, C25, C50 and C75 was 5% for each case, while it was 8% during A100 and C100 modes. Further, WF was 9% during B100, and 10% during B25, B50 and B75 modes. The WF during the idle mode is 15% in this cycle.

The properties of the fuel used in this study are given in Table 2. The fuel flow rate, and coolant and engine oil temperatures were measured using a PLU4000 (Pierburg Inc., Germany) and temperature sensor (Pt-100), respectively. The air flow rate and exhaust temperature were measured using a Sensy flow P (ABB Inc., Switzerland) and a kseries thermocouple, respectively.

The urea-SCR system that was used in this study was designed and developed in the Beijing Institute of Tech designed and developed in the Beijing Institute of Tech

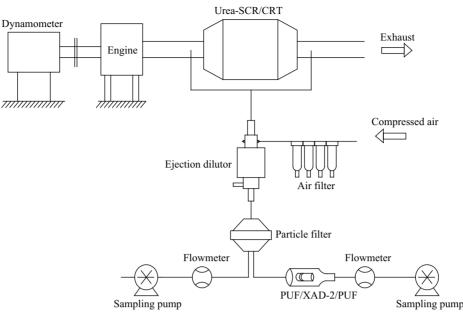


Fig. 1 Schematic of experimental setup.

Table 1Specifications of the test engine

Parameter	Feature/Size	
	64.3	
В	75.2	
С	84.4	
50% P _{max}	42.5	
70% P _{max}	60.2	
P _{max}	84.9	
Idle	0	

* *A* is the point between *B* and 50% of maximum power (50% P_{max}), whereas *B* is the point between 50% P_{max} and 70% of the maximum power (70% P_{max}), and *C* is the point between *B* and 70% P_{max} .

 Table 2
 Specifications of the test fuel

Properties	Diesel	Chinese standard
Sulfur content (ppm)	350	SH/T 0253-92
Density (kg/m^3)	841	SH/T 0604
Cetane number	52	GB/T 386-91
Lower heating value (MJ/kg)	42.8	GB/T 384
Viscosity (mm ² /sec) at 20°C	4.0	GB/T 265
Carbon content (%)	87	SH/T 0656-98
Hydrogen content (%)	13	SH/T 0656-98
Oxygen content (%)	0	Elemental analysi

nology, so it was given the name BiTBlue-P (Shah et al., 2011). A urea tank, urea pump, injector, measuring unit, air assistant system, and catalyst are the major parts of this unit. The significant features of the pump are as follows: volume 20–1000 mL/min; 70 W; DC 24 V; and rated pressure 700 kPa. The injector specifications are as follows: No. of holes = 4; diameter of each hole = 0.5 mm; and injection angle = 90°. All the catalyzed honeycomb ceramic substrates of the catalyst are similar with a cell density of 62 cell/cm² (or 400 cells/in²). The diameter, length, and volume of the catalyst are 190 mm, 320 mm and 9.07 L, respectively. This SCR system has already been discussed by the authors in terms of its performance for the controlling of exhaust emissions such as NO*x*, CO, HC, number size distribution of particles, and carbonyls

(Shah et al., 2009), and volatile organic compounds (Shah et al., 2011), operating the engine under an 8-mode (ISO 8178 Type C1) steady-state test cycle (Shah et al., 2009).

In this study, a commercial CRT unit was used. The PM trapping efficiency of the unit and its effects on other regulated emissions such as CO, HC and NO*x* together with its impact on number-size distribution of particles, nuclei and accumulation mode particles, and the economy of the engine have already been addressed by the authors (Liu et al., 2011). The significant features/characteristics of the unit are given in Table 3.

1.3 Sampling and analysis of PAHs

The sampling process for PAHs was carried out for both particle and gas phases at a temperature below 52°C as per the sampling scheme shown in Fig. 1. The samples were drawn both upstream and downstream of the retrofits, and diluted using an ejection dilutor (Dekati, Finland). The diluted exhaust was taken using a battery-operated constant volume pump (Air Chek2000 SKC, USA) at a flow rate of 5 and 35 L/min for gas-phase and particle-phase PAHs respectively, with sampling time of 30 min. There was a flow meter downstream of the pump to control its flow rate.

In order to collect the gas-phase PAHs, a glass cartridge 'PUF/XAD-2/PUF' (Supelco, Orbo-1500, USA) was used, while a fiberglass filter was used for the collection

 Table 3
 Characteristics of continuously regenerating trap (CRT)

Parameter	Feature/Value
DPF substrate	Cordierite
DOC substrate	Cordierite
DPF Pt. content (g/ft^3)	35
DOC Pt. content (g/ft^3)	50
DPF cell density (cells/in ²)	200
DOC cell density (cells/in ²)	400
Diameter \times Length (inch \times inch)	8.5×14.0

DPF: diesel particulate filter; DOC: diesel oxidation catalyst.

of particle-phase PAHs. Prior to sampling, filters were cleaned in a muffle furnace at a temperature of 450° C for about 8 hr to prevent the presence of any organic material. The cleaned filters were pre-conditioned in a desiccator for 8 hr to remove any moisture content, and then weighed on an electronic digital balance (Mettler Toledo AT261, Switzerland). After sample collection, filters were placed again in a desiccator for 8 hr, and weighed to find out the net mass of the collected particles by the difference between the two weights. The sampled material was stored in a refrigerator at about -4° C till its subsequent extraction within 7 days.

A Soxhlet extractor was used for 24 hr to extract the sampled cartridge using dichloromethane (DCM), while an ultrasonic extractor was used three successive times (30 min each time) to extract the sampled filters. Both the gasphase and particle-phase PAHs extracts were concentrated by a rotary evaporator (Kuderna-Danish). The concentrated sampled material was then cleaned up using a column chromatography procedure so that potential interferences would be removed before the analysis. For this, the sample was passed through a silica gel column at 2–3 mL/min speed. Finally, the re-concentration of the eluent was carried out again by (K-D) evaporator exactly to 1 mL, and then collected in a volumetric flask for the subsequent analysis.

The extracted liquid was placed in a 500 mL flask, then concentrated by a rotary evaporator (Kuderna-Danish evaporator) to 1 mL. The concentrated sample was cleaned up by passing it through a silica gel column at a speed of 2–3 mL/min as discussed earlier. The column which is connected to a solid-phase extraction (SPE) device was activated with 3 mL *n*-hexane. In order to wash PAHs retained on the silica gel column, a 15 mL mixture of *n*hexane and DCM (volume ratio, 1:1) was added to the sample. Finally, the PAHs-washing liquid was concentrated by evaporator (K-D) exactly to 1 mL, and refrigerated until analysis.

PAHs were analyzed on the basis of EPA method TO-13A (1999), and determined by GC/MS (Agilent 6890N/5795C, USA). A capillary column HP-5MS with specifications (30 m × 0.25 mm × 0.25 µm) was used for the GC, while the oven temperature was programmed 80–160°C at 20°C/min, from 160–280°C at 5°C/min, and then kept at 280°C for about 10 min. The carrier gas was helium with a flow rate of 1 mL/min. For the MS, the ion source was electron impact (EI) at a temperature of 220°C, while the transfer line to MS was at 250°C. The acquisition/qualification mode of PAHs was selected ion monitoring (SIM). The curves were constructed under five-point calibration, with correlation coefficient of 0.999. Analysis of field blanks and recovery was carried out to guarantee the experiment reliability.

1.4 Chemical analysis of PAHs

PAHs are grouped according to their number of rings as follows: Naphthalene (Nap) consists of 2-rings, while Acenaphthylene (AcPy), Anthracene (Ant) Fluorene (Flu), Acenaphthene (Acp), and Phenanthrene (PA) carry 3-rings. Pyrene (Pyr), Fluoranthene (FL), Chrysene (CHR), and Benzo[a]anthracene (BaA) are composed of 4-rings, whereas Benzo[b]Fluoranthene (BbF), Benzo[a]Pyrene (BaP), Dibenzo[a,h]Anthracene (DBA), and Benzo[k]Fluoranthene (BkF) have 5-rings. Finally, Benzo[g,h,i]Perylene (BghiP) and Indeno[1,2,3-cd]Pyrene (IND) are made up of 6-rings. Furthermore, total PAHs can be divided into three groups depending on their molecular weight (MW), e.g., low molecular weight (LMW), medium molecular weight (MMW) and high molecular weight (HMW). In this way, LMW species consist of 2-3 rings, MMW-PAHs have 4 rings, while HMW-PAHs are composed of 5-6 rings. Generally, the toxicity of PAHs increases with their molecular weights, which implies that gas-phase PAHs are less toxic as compared to PM-phase PAHs (He et al., 2010).

2 Results and discussion

In the current study, PAHs are discussed in terms of brake specific emissions (BSE), which is defined as the mass of pollutants emitted during one kilowatt power development of engine in one hour. The conversion/reduction (CR) of pollutants with SCR or CRT aftertreatment is given as follows:

$$CR = \left(\frac{U_E - D_E}{U_E}\right) \times 100\%$$
(1)

where, $U_{\rm E}$ and $D_{\rm E}$ are upstream (baseline) and downstream (with aftertreatment) PAH emissions, respectively.

2.1 Phase-distributive analysis and conversion/reduction of PAHs

Figure 2a shows PM-phase PAH emissions and their respective CR at various modes in the ESC cycle. It is clear that CRT gave very good control of these emissions, and CR was from 71.8% to 90.7%. On the contrary, SCR remained unable to reveal any significant control of these emissions; even the CR was negative during most of the modes in the cycle. Particularly, at higher load modes SCR exhibited more negative conversion or reluctance to conversion, and thus CR was higher in terms of negative value. The decrease in PM-phase PAHs with CRT was an expected result owing to the filtration, and subsequent regeneration of the trap. The authors have already reported the remarkable reduction in PM mass and accumulation mode particles due to the removal of solid carbonaceous matter across CRDPF units (Liu et al., 2011). PM, basically, consists of four major substances such as elemental carbon, trace metals, inorganic ions and organic matter, and all of these compounds are decreased with CRT (Liu et al., 2008). The reluctance to conversion of PM-phase PAHs with SCR was probably due to the formation of ammonium sulfates at higher load modes, especially with the high sulfur fuel used in this study (Shah et al., 2011). Thus ammonium sulfate clogged the catalyst pores, and reduced the conversion of pollutants. Authors have also reported that urea-SCR has the potential to shift the numbersize distribution of particles from smaller to larger sizes

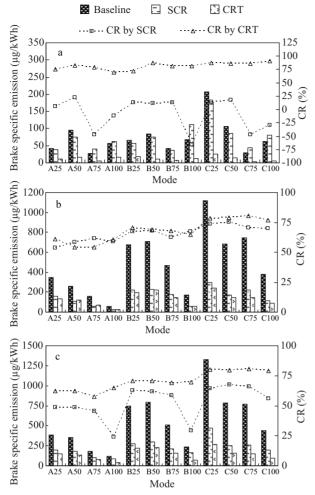


Fig. 2 PM-phase (a), gas-phase(b), and total PAHs (c) emissions before and after the retrofits along with their conversion/reduction (CR).

(Shah et al., 2009). Thus, larger size (accumulation mode) particles might be responsible for choking the catalyst. Further, it is probable that naphthalene and anthracene were converted to phthalic anhydride ($C_6H_4(CO)_2O$) and anthraquinone ($C_{14}H_8O_2$) solid particles respectively, particularly at higher loads where the catalyst temperature was conducive to their conversion on the V₂O₅ catalyst. Phthalic anhydride and anthraquinone solid particles blocked the catalyst pores, and thus conversion of PAHs was adversely affected. However, it is not immediately clear whether conversion of naphthalene and anthracene are directly related with catalyst temperature. This issue will be undertaken separately, later in the current study.

Figure 2b presents gas-phase PAHs and their corresponding CR during various modes of the cycle. In this case, SCR and CRT both showed substantial reduction in pollutants, and CR was up to above 75% and 80%, respectively. The reduction in gaseous pollutants is attributed to the tendency of both catalysts of the retrofits to remove gaseous organic emissions prior to their adsorption on EC. In previous studies (Shah et al., 2009; Liu et al., 2011), authors have previously reported that gaseous hydrocarbons causing a major portion of gaseous PAHs are substantially reduced across CRT and SCR.

Figure 2c displays the total PAH emissions upstream and downstream of the retrofits. It is elucidative that total

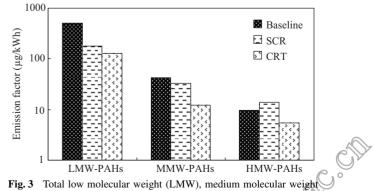
PAH emissions were greatly reduced across SCR and CRT, and CR varied from 24% to 67.5% and 57% to 80.7%, respectively. This overall appreciable reduction in total PAHs, especially with SCR, is ascribed to the substantial abatement of gas-phase PAHs, constituting a major portion of PAHs.


It is important to note that baseline PM-phase, gasphase, and total PAHs were higher during low-load modes of the cycle. The trend was more uniform in the case of gas-phase PAHs, and hence in total PAH emissions. Furthermore, among the three speeds, i.e., N_A, N_B and N_C involved in the cycle, PAH emissions were, in general, higher at maximum speed modes. Higher PAHs at lower load modes are due to the higher HC emissions caused by higher values of the excess air-to-fuel ratio or lambda (Shah et al., 2009). Moreover, at low engine load the flame front is quenched in the clearance of the cylinder between top dead center and the piston top, which leads to an increase in PAH emissions (Collier et al., 1995). On the other hand, higher PAHs at higher speeds are most likely due to the adsorption of particles on the inorganic nuclei (such as sulfuric acid) formed by the oxides of sulfur and dilution air during the cooling process (Armas et al., 2008). Thus heterogeneous nucleation was promoted at higher exhaust temperatures caused by higher speed modes.

2.2 Molecular weight-based analysis of PAHs

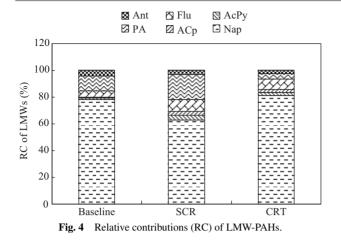
Figure 3 presents the molecular weight-based analysis of PAHs. Total PAHs (PM and gas-phases) were calculated in accordance with weighting coefficients regulated by the ESC test (known as emission factors) for the baseline, SCR, and CRT retrofits. The emission factors of LMW-, MMW-, and HMW-PAHs in the case of the baseline engine were 502.2, 41.5 and 9.5 μ g/(kWh), respectively. The respective emission factors with SCR were 178.6, 33.3 and 14 μ g/(kWh), while with CRT they were 177.4, 12.1 and 5.4 μ g/(kWh). In all the three cases, LMW-PAHs were predominant, while HMW-PAHs exhibited the minimum contribution to total PAHs. Since LMW-PAHs consist of 2–3 rings, while HMW-PAHs are made up of 5–6 rings, their respective maximum and minimum contributions to total PAHs are again expected results.

Due to their dominance, LMW-PAHs were further analyzed in terms of their RC within the same group. It is evident from Fig. 4 that naphthalene was the dominant





1454



compound within the LMW-PAHs group with RC of 78.4%, 63.2%, and 81% in the case of baseline, SCR, and CRT, respectively. Since naphthalene has the lowest MW among LMW-PAHs, its highest RC was quite predictable. After naphthalene, phenanthrene was the next major contributor in the case of baseline and SCR showing respective RC of 11.2% and 18.6%, whereas fluorene was the subsequent major contributor in the case of CRT with RC of 7.5%. The next highest contributor was fluorene in the baseline and SCR cases with respective RC of 4.6% and 9.2%. The lowest contributor to LMW-PAHs were acenaphthene and then acenaphthylene for the baseline engine, while it was anthracene with both the retrofits. The variation in order of contribution of phenanthrene and fluorene with the two retrofits may be due to the difference in properties of the catalyst materials used in them, which leads to the variation in order of control. The lowest RC of anthracene, particularly with SCR, may be due to its conversion to anthraquinone, while the relatively higher RC of acenaphthene with both the retrofits is most likely due to the conversion of some other PAHs into these compounds.

2.3 Effect of catalyst temperature on naphthalene and anthracene

Figure 5a displays the effect of catalyst temperature on the conversion of naphthalene. It is evident that there was a strong correlation between catalyst temperature and naphthalene conversion rate. With increasing catalyst temperature, naphthalene conversion was increased and reached 50.2%, 59.4%, and 70% under the full load of the ESC test speeds NA, NB, and NC respectively, at which point the respective catalyst temperatures were at their peaks. Higher catalyst temperatures promoted the decomposition of naphthalene, thus leading to the higher conversion rate of naphthalene on the SCR catalyst.

Figure 5b presents the influence of catalyst temperature on the conversion of anthracene. Although the conversion rate was enhanced with increasing catalyst temperature, the increase was not significant. In fact, most of the cyclic modes revealed negative conversion or simply reluctance. Thus conversion fluctuated between -44.8% (Mode A25) to 30.7% (Mode C50) within the cycle. This maximum conversion at mode C50 is most likely due to the optimum

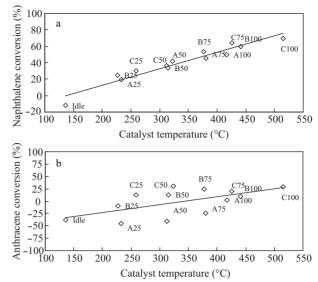


Fig. 5 Effect of catalyst temperature on naphthalene (a) and anthracene (b).

values of both catalyst temperature and space velocity because both the factors play a critical role in the conversion of pollutants.

From the above discussion, it is noteworthy that correlation of catalyst temperature with anthracene conversion is weaker than that of naphthalene. This leads to an important finding that the role of naphthalene in the deactivation of the SCR catalyst, particularly at higher load modes, is dominant as compared to anthracene. Thus our speculation made in Section 2.1 that naphthalene and anthracene were responsible for the fouling of catalysts owing to their conversion to solid particles seems to be valid, particularly in the case of naphthalene.

2.4 Toxicity analysis of PAHs

Table 4 presents the emission factors of various PAHs calculated on the basis of the weighting coefficients of

Table 4 Mean brake specific emission (BSE) of total PAHs with their corresponding TEF

PAHs	Mean BSE (µg/kWh)		TEF	
	Baseline	SCR	CRDPF	
Naphthalene	414.643	129.223	107.627	0.001
Acenapthylene	5.263	4.134	3.474	0.001
Acenaphthene	3.323	3.965	2.925	0.001
Fluorene	12.042	9.966	4.669	0.001
Phenanthrene	61.592	24.574	5.874	0.001
Anthracene	5.307	6.750	2.803	0.010
Fluoranthene	11.251	9.599	3.318	0.001
Pyrene	21.880	12.933	3.869	0.001
Benz[a]anthracene	2.491	4.405	2.234	0.100
Chrysene	5.851	6.376	2.685	0.010
Benzo[b]fluoranthene	2.016	3.569	1.342	0.100
Benzo[k]fluoranthene	1.508	2.999	1.277	0.100
Benzo[a]pyrene	1.684	1.683	0.941	1.000
Indeno[123-cd]pyrene	0.950	1.358	0.457	0.100
Dibenzo [ah]anthracene	1.396	1.743	0.550	1.000
Benzo[ghi]perylene	2.388	2.659	0.869	0.010
∑Mean BSE	553.587	225.936	144.912	CV
Total BaP _{eq}	4.442	5.011	2.217	C
TEF: toxic equivalent factor.				
o Co				C°C

the ESC cycle, and their corresponding toxic equivalent factors (TEFs). According to Nisbet and LaGoy (1992) and the US EPA (1993), TEFs are used to calculate the carcinogenic potency of all PAHs using the Benzo[a]Pyrene equivalent concentration (BaP_{eq}). For this purpose, total BaP_{eq} was evaluated as follows:

$$BaP_{eq} = \sum \left(E_i \times TEF_i \right) \tag{2}$$

where, E (µg/kWh) is the emission factor of a certain PAH measured; and i = 1-16.

It is clear from Table 4 that the total emission factor of all the PAHs was greatly reduced with both the retrofits. The emission factor of BaP, the most carcinogenic PAH, was appreciably reduced with CRT, while it decreased marginally with SCR compared with the baseline engine. The CRT retrofit abated each individual PAH pollutant remarkably, whereas SCR could reduce only 2-3 ringed PAHs. The BaPeq emission factor followed the order of CRT < baseline < SCR. This leads to an important finding that the potential carcinogenicity of the compounds was outstandingly abated with the CRT unit. Although BaP and total emission factor were lower with SCR, BaPeq was higher compared with baseline engine. This is, no doubt, due to the increase in most of the MMW and HMW-PAHs with SCR, particularly those having higher TEFs. The reduction in total emission factor in the case of SCR is attributed to the considerable conversion of gas-phase PAHs across SCR. The reduction in BaP_{eq} with CRT is due to its marked control of both PM-phase as well as gasphase PAHs.

3 Conclusions

An SCR and CRT were independently retrofitted to a common rail diesel engine with an objective to characterize PAH emissions in all three cases, and hence to make a comparative analysis of them. Gas-phase pollutants were collected in 'PUF/XAD-2/PUF', while PM-phase PAHs were trapped in a fiberglass filter. A total of 16 PAHs were identified and quantified in the current study. The phase-distributive analysis, MW-based analysis, RC of LMW-PAHs, catalyst-temperature effect on some important PAH compounds, and finally BaP-based toxicity analysis of PAHs were addressed in the study.

Phase-distributive analysis of PAHs with CRT revealed an unmatched impact on the control of both PM-phase as well as gas-phase PAHs, thus CR varied between 71.8% and 90.7% for PM-phase and above 80% for gas-phase PAHs under the ESC test. On the contrary, urea-SCR was unable to serve the purpose of conversion/reduction of PMphase PAHs. However, it exhibited a strong impact on the control of gas-phase PAHs. Relative to the baseline engine, the CR of total PAHs were 67.5% and above 81% with SCR and CRT, respectively. LMW-PAHs were predominant, whereas HMW compounds were lowest in all three cases. The emission factors of LMW-, MMWand HMW-PAHs all decreased with CRT, while HMW-PAHs were higher in the case of SCR compared with the baseline engine. Naphthalene was the most abundant compound in the LMW-PAHs of the baseline as well as the retrofitted engine, while acenaphthene and anthracene were the lowest contributors in the baseline and retrofit cases, respectively. Also, naphthalene exhibited a strong correlation with the catalyst temperature of SCR, and increased with increasing temperature. Furthermore, the BaP_{eq} emission factor was greatly reduced with CRT, while it increased with SCR as compared to the baseline engine. Thus CRT demonstrated a marked control on the potential carcinogenicity of emissions.

Acknowledgments

This work was supported by the National Natural Science Foundation of China (No. 50876013). Authors acknowledge the technical support of their laboratory staff for the performing of experiments.

References

- Armas O, Ballesteros R, Gomez A, 2008. The effect of diesel engine operating conditions on exhaust particle size distributions. *Journal of Automobile Engineering*, 222(8): 1513–1525.
- Bartok W, Sarofim A F, 1991. Fossil Fuel Combustion: a Source Book. John Wiley, New York, USA.
- Calabrese J L, Patchett J A, Grimston K, Rice G W, 2000. The influence of injector operating conditions on the performance of urea-water selective catalytic reduction (SCR) system. SAE Technical Paper, Series No. 2000-01-2814.
- Chen Y C, Lee W J, Uang S N, Lee S H, Tsai P J, 2006. Characteristics of polycyclic aromatic hydrocarbon (PAH) emissions from a UH-1h helicopter engine and its impact on the ambient environment. *Atmospheric Environment*, 40(39): 7589–7597.
- Collier A R, Rhead M M, Trierand C J, Bell M A, 1995. Polycyclic aromatic compound profiles from a light-duty direct-injection diesel engine. *Fuel*, 74(3): 362–367.
- Corrêa S M, Arbilla G, 2006. Aromatic hydrocarbons emissions in diesel and biodiesel exhaust. *Atmospheric Environment*, 40(35): 6821–6826.
- Dieter H E, Reichelt M, Wickert S, 2003. Control strategy for NOx-emissions reduction with SCR. SAE Technical Paper Series No. 2003-01-3362.
- Ferguson C R, Kirkpatrick A T, 2001. Internal Combustion Ensigns: Applied Thermodynamics (2nd ed.), John Wiley & Sons, Inc., USA.
- Fritz N, Mathes W, Zuerbig J, Mueller R, 1999. On-road demonstration of NO*x* emission control for diesel trucks with SINO*x* urea SCR system. SAE Technical Paper, Series No. 1999-01-0111.
- Gekas I, Gabrielsson P, Johansen K, Reczek W, Cartellieri W, 2002. Performance of a urea SCR system combined with a PM and fuel optimized heavy-duty diesel engine able to achieve the Euro V emission limits. SAE Technical Paper, Series No. 2002-01-288.
- He C, Ge Y S, Tan J W, You K, Han X K, Wang J F, 2010. Characteristics of polycyclic aromatic hydrocarbons emissions of diesel engine fueled with biodiesel and diesel. *Fuel*, 89(8): 2040–2046.
- Hoard J W, Hammerle R H, Lambert C, Wu G, 2004. Economic Comparison of LNT versus Urea SCR for light duty diesel

See . Re . Ch

vehicles in US market. In: California: US Department of Energy Diesel Engine Emission Reduction (DEER) Conference. Aug 29–Sept. 2. Vol. I: 1–36.

- Khair M K, 2003. A review of diesel particulate filter technologies. SAE Technical Paper Series No. 2003-01-2303.
- Kizu R, Ishii K, Kobayashi J, Hashimoto T, Koh E, Namiki M et al., 2000. Antiandrogenic effect of crude extract of Cheavy oil. *Materials Science and Engineering: C*, 12(1-2): 97–102.
- Lin Y C, Lee W J, Li H W, Chen C B, Fang G C, Tsai P J, 2006. Impact of using fishing boat fuel with high poly aromatic content on the emission of polycyclic aromatic hydrocarbons from the diesel engine. *Atmospheric Environment*, 40(9): 1601–1609.
- Liu Z G, Berg D R, Sword T A, Schauer J J, 2008. Comparative analysis on the effects of diesel particulate filter and selective catalytic reduction systems on a wide spectrum of chemical species emissions. *Environmental Science and Technology*, 42(16): 6080–6085.
- Liu Z H, Shah A N, Ge Y S, Ding Y, Tan J W, Jiang L et al., 2011. Effects of continuously regenerating diesel particulate filters on regulated emissions and number-size distribution of particles emitted from a diesel engine. *Journal of Environmental Sciences*, 23(5): 798–807.
- Nisbet I C, LaGoy P K, 1992. Toxic equivalency factors (TEFs) for polycyclic aromatic- hydrocarbons (PAHs). *Regulatory Toxicology Pharmacology*, 16(3): 290–300.
- Park S S, Kim Y J, Kang C H, 2002. Atmospheric polycyclic aromatic hydrocarbons in Seoul, Korea. *Atmospheric Envi*ronment, 36(17): 2917–2924.
- Pouille J P, Lauga V, Schonfeld S, Strobel M, Stommel P, 1998. Application strategies of lean NOx catalyst systems to diesel passenger cars. In: Institution of Mechanical Engineers, Seminar Publication. Future Engine and System Technologies. Professional Engineering Publications,

London, UK.

- Ravindra K, Sokhi R, Grieken R V, 2008. Atmospheric polycyclic aromatic hydrocarbons: source attribution, emission factors and regulation. *Atmospheric Environment*, 42(13): 2895– 2921.
- Shah A N, Ge Y S, Jiang L, 2011. Impact of a urea-selective catalytic reduction system on volatile organic compound emissions from a diesel engine. *Arabian Journal for Science* and Engineering, 36(5): 891–901.
- Shah A N, Ge Y S, Jiang L, Liu Z H, 2009. Performance evaluation of a urea-water selective catalytic reduction (SCR) for controlling the exhaust emissions from a diesel engine. *Turkish Journal of Engineering and Environmental Sciences*, 33: 259–271.
- US EPA, 1993. Provisional guidance for quantitative risk assessment of polycyclic aromatic hydrocarbons. EPA/600/R-93/089, USA.
- Walker A P, Allansson R , Blakeman P G, Cooper B J, Hess H, Silcock P H, 2002. Optimising the low temperature performance and regeneration efficiency of the continuously regenerating diesel particulate filter (CR-DPF) system. SAE Technical Paper, Series No. 2002-01-0428.
- Walker A P, Blakeman P G, Ilkenhans T, Magnusson B, McDonald A C, 2004. The development and in-field demonstration of highly durable SCR catalyst system. SAE Technical Paper, Series No. 2004-01-1289.
- Willand J, 1998. Selective Non-Catalytic NOx reduction in diesel engines using aqueous urea. SAE Technical Paper, Series No. 982651.
- Xiaoping B, Shu H, 1995. Prediction of transient exhaust soot for a turbocharged diesel engine. SAE Technical Paper, series No. 952434.
- Zheng M, Reader G T, Hawley J G, 2004. Diesel engines exhaust gas recirculation-a review on advanced and novel concepts. *Energy Conversion & Management*, 45: 883–900.

JOURNAL OF ENVIRONMENTAL SCIENCES

Editors-in-chief

Hongxiao Tang

Associate Editors-in-chief Nigel Bell Jiuhui Qu Shu	u Tao Po-Keung Wong	Yahui Zhuang	
Editorial board			
R. M. Atlas	Alan Baker	Nigel Bell	Tongbin Chen
University of Louisville	The University of Melbourne	Imperial College London	Chinese Academy of Sciences
USA	Australia	United Kingdom	China
Maohong Fan	Jingyun Fang	Lam Kin-Che	Pinjing He
University of Wyoming	Peking University	The Chinese University of	Tongji University
Wyoming, USA	China	Hong Kong, China	China
Chihpin Huang	Jan Japenga	David Jenkins	Guibin Jiang
"National" Chiao Tung University	Alterra Green World Research	University of California Berkeley	Chinese Academy of Sciences
Taiwan, China	The Netherlands	USA	China
K. W. Kim	Clark C. K. Liu	Anton Moser	Alex L. Murray
Gwangju Institute of Science and	University of Hawaii	Technical University Graz	University of York
Technology, Korea	USA	Austria	Canada
Yi Qian	Jiuhui Qu	Sheikh Raisuddin	Ian Singleton
Tsinghua University	Chinese Academy of Sciences	Hamdard University	University of Newcastle upon Tyne
China	China	India	United Kingdom
Hongxiao Tang	Shu Tao	Yasutake Teraoka	Chunxia Wang
Chinese Academy of Sciences	Peking University	Kyushu University	Chinese Academy of Sciences
China	China	Japan	China
Rusong Wang	Xuejun Wang	Brian A. Whitton	Po-Keung Wong
Chinese Academy of Sciences	Peking University	University of Durham	The Chinese University of
China	China	United Kingdom	Hong Kong, China
Min Yang	Zhifeng Yang	Hanqing Yu	Zhongtang Yu
Chinese Academy of Sciences	Beijing Normal University	University of Science and	Ohio State University
China	China	Technology of China	USA
Yongping Zeng	Qixing Zhou	Lizhong Zhu	Yahui Zhuang
Chinese Academy of Sciences	Chinese Academy of Sciences	Zhejiang University	Chinese Academy of Sciences
China	China	China	China
Editorial office Qingcai Feng (Executive Editor) Christine J Watts (English Editor)	Zixuan Wang (Editor)	Suqin Liu (Editor) Zhengang	Mao (Editor)

Journal of Environmental Sciences (Established in 1989) Vol. 24 No. 8 2012

CN 11-2629/X	Domestic postcode: 2-580		Domestic price per issue RMB ¥ 110.00
Editor-in-chief	Hongxiao Tang	Printed by	Beijing Beilin Printing House, 100083, China
	E-mail: jesc@263.net, jesc@rcees.ac.cn		http://www.elsevier.com/locate/jes
	Tel: 86-10-62920553; http://www.jesc.ac.cn	Foreign	Elsevier Limited
	P. O. Box 2871, Beijing 100085, China		Local Post Offices through China
	Environmental Sciences (JES)		North Street, Beijing 100717, China
Edited by	Editorial Office of Journal of	Domestic	Science Press, 16 Donghuangchenggen
	Sciences, Chinese Academy of Sciences	Distributed by	
Sponsored by	Research Center for Eco-Environmental		Elsevier Limited, The Netherlands
Supervised by	Chinese Academy of Sciences	Published by	Science Press, Beijing, China

